Survey of 2009 Columbia College Graduates
Response Analysis - Day Bachelor 's Degree Recipients

This report is based upon 122 responses from May 2009 to December 2009 Day Campus bachelor's degree recipients. The total number of graduates surveyed was 170.

Overall Response Rate	**#**	**%**
Completed the Survey	122	72%
Disconnect/Wrong #/No Listing	5	3%
Did Not Reply	43	25%
Total Graduates Surveyed	**211**	

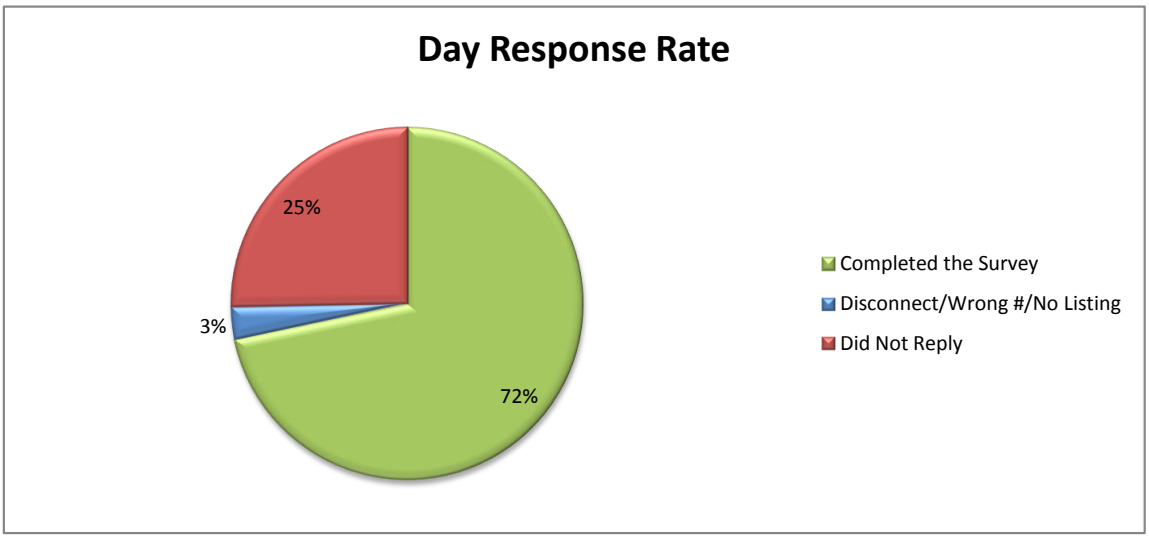

Placement Information	**#**	**%**
Employed	105	88%
Employed Full-time	83	70%
Employed Part-time	20	17%
No Response	2	1%
Unemployed	11	9%
Employed/Major Field	54	47%

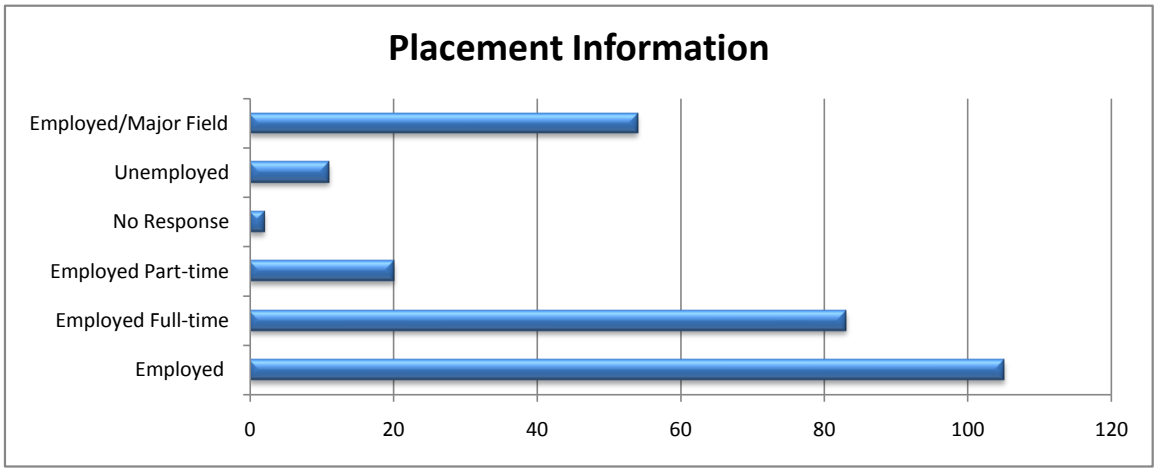

Prepared By: Institutional Research
Updated Date: 7/14/2010

Survey of 2009 Columbia College Graduates
Response Analysis - Day Bachelor 's Degree Recipients

Graduate School Information	#	%
Applied/Attending	18	15%
Graduate School / Employed	12	67%
Graduate School /Unemployed	4	22%

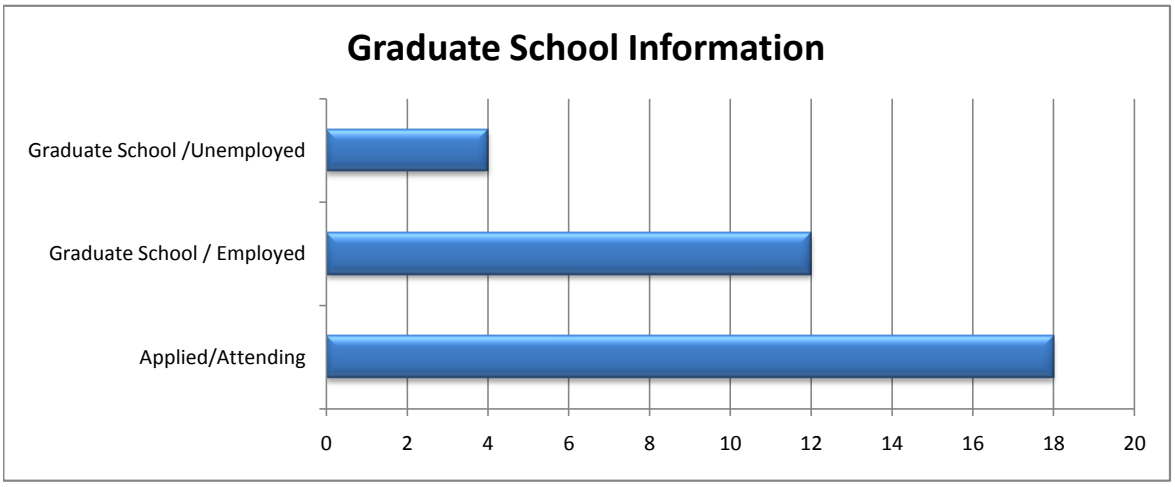

Salary Range Information	#	%
Less than $9,999	9	10%
$10,000-$19,999	18	20%
$20,000-$29,999	36	40%
$30,000-$39,999	17	19%
$40,000-$49,999	6	7%
$50,000-$74,999	3	3%
$75,000 and Up	0	0%

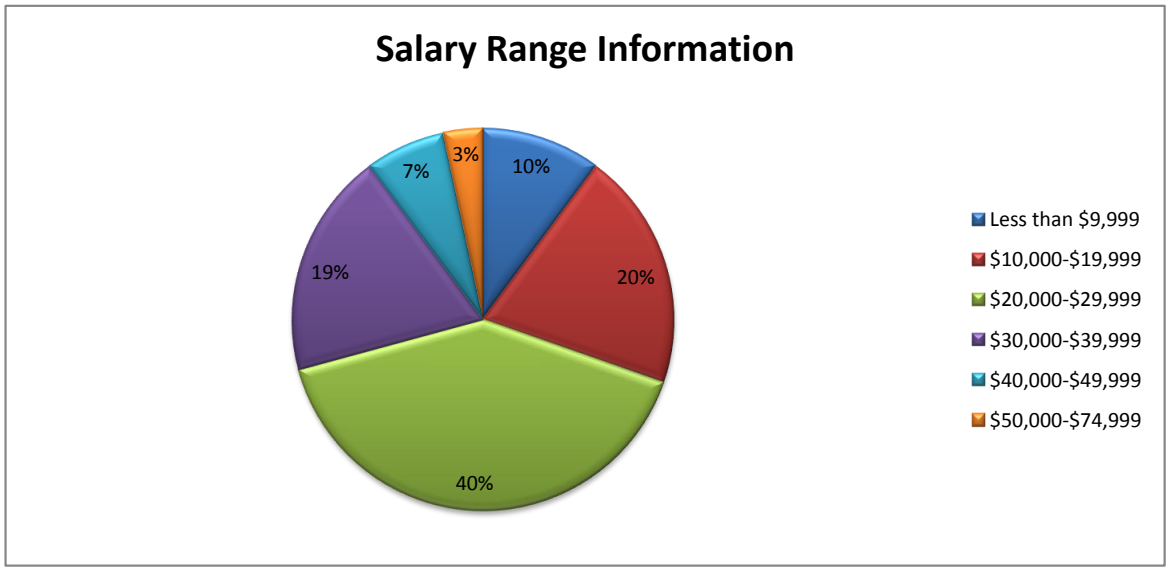

Prepared By: Institutional Research
Updated Date: 7/14/2010

Survey of 2009 Columbia College Graduates
Response Analysis - Day Bachelor 's Degree Recipients

Position Obtained Through_Day	#	%
Career Services Job bank/Website/Internet	11	11%
Career Services Job fair/Education job fair	0	0%
Networking/Personal Contacts	16	16%
Classified ads	13	13%
Employment Agency	4	4%
Work experience	10	10%
CC faculty/staff/alumni	3	3%
Hired from internship	4	4%
Other	42	41%

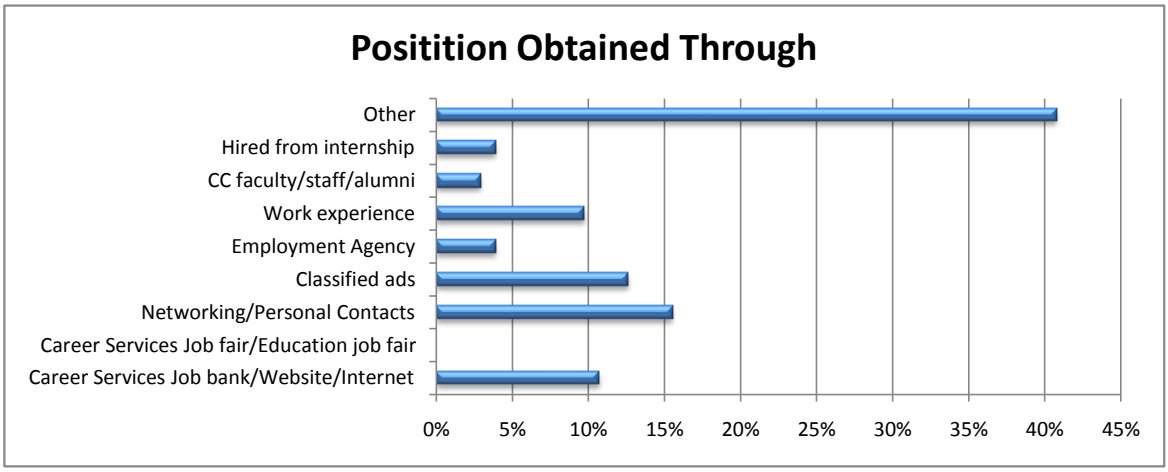

Columbia College Career Services Center
Day Graduates 2009
Survey Respondents Program of Study

** (Blank) no one responded on the survey* *#'s included in Education & Blank categories are not included in Department/Program total*	Overall Total	BA	BFA	BGS	BS	Total / Returned	Graduate School		Licensure Exam		Employed		Employed in Major Field		Utilized Career Center		Completed Internship		CC Prepared for Career Choice	
DEPARTMENT/PROGRAM							#	%	#	%	#	%	#	%	#	%	#	%	#	%
Art	**13**	**4**			**1**	**5**	**1**	**20%**	**1**	**20%**	**4**	**80%**	**4**	**80%**	**5**	**100%**	**3**	**60%**	**5**	**100%**
Art	**4**	**3**				**3**	**1**	**33%**	**1**	**33%**	**2**	**67%**	**2**	**67%**	**3**	**100%**	**1**	**33%**	**3**	**100%**
Education	*2*	*2*				**2**	**1**	**50%**	*1*	**50%**	*1*	*50%*	*1*	*50%*	*2*	*100%*	*1*		*2*	*100%*
** (blank)*	*2*	*1*				*1*	*0*	**0%**	*0*	**0%**	*1*	*100%*	*1*	*100%*	*1*	*100%*	*0*		*1*	*100%*
Graphic Design	**8**	**1**			**1**	**2**					**2**	**100%**	**2**	**100%**	**2**	**100%**	**2**	**100%**	**2**	**100%**
** (blank)*	*8*	*1*			*1*	*2*					*2*	*100%*	*2*	*100%*	*2*	*100%*	*2*		*2*	*100%*
Photography	**1**				**0**	**0**														
** (blank)*	*1*				*0*	*0*														
Business Administration	**49**	**6**			**35**	**41**	**6**	**15%**	**1**	**2%**	**36**	**88%**	**36**	**88%**	**25**	**61%**	**10**	**24%**	**34**	**83%**
Accounting	**12**				**9**	**9**	**2**	**22%**		**0%**	**9**	**100%**	**9**	**100%**	**6**	**67%**	**3**	**33%**	**8**	**89%**
** (blank)*	*12*				*9*	*9*	*2*	**22%**			*9*	*100%*	*9*	*100%*	*6*	*67%*	*3*		*8*	*89%*
Financial Services	**4**				**4**	**4**				**0%**	**4**	**100%**	**4**	**100%**	**3**	**75%**	**2**	**50%**	**4**	**100%**
** (blank)*	*4*				*4*	*4*					*4*	*100%*	*4*	*100%*	*3*	*75%*	*2*		*4*	*100%*
Human Resource Management	**3**				**2**	**2**	**1**	**50%**	**1**	**50%**	**1**	**50%**	**1**	**50%**	**2**	**100%**	*1*	**50%**	*2*	**100%**
** (blank)*	*3*				*2*	*2*	*1*	**50%**	*1*	*50%*	*1*	*50%*	*1*	*50%*	*2*	*100%*	*1*		*2*	*100%*
International Business	**3**	**2**			**1**	**3**	**2**	**67%**			**2**	**67%**	**2**	**67%**	**1**	**33%**	**1**	**33%**	**2**	**67%**
** (blank)*	*3*	*2*			*1*	*3*	*1*	**33%**			*2*	*67%*	*2*	*67%*	*1*	*33%*	*1*		*2*	*67%*
Management	**16**	**1**			**14**	**15**					**13**	**87%**	**13**	**87%**	**6**	**40%**	**2**	**13%**	**12**	**80%**
** (blank)*	*16*	*1*			*14*	*15*					*13*	*87%*	*13*	*87%*	*6*	*40%*	*2*		*12*	*80%*
Marketing	**10**	**2**			**5**	**7**					**7**	**100%**	**7**	**100%**	**7**	**100%**	**1**	**14%**	**6**	**86%**
** (blank)*	*10*	*2*			*5*	*7*					*7*	*100%*	*7*	*100%*	*7*	*100%*	*1*		*6*	*86%*
Sports Management	**1**	**1**				**1**	**1**	**100%**												
** (blank)*	*1*	*1*				*1*	*1*	**100%**												
Computer & Mathematical Sciences	**4**				**4**	**4**	**1**	**25%**	**1**	**25%**	**4**	**100%**	**4**	**100%**	**1**	**25%**	**3**	**75%**	**3**	**75%**
Computer Science	**2**				**2**	**2**					**2**	**100%**	**2**	**100%**	**1**	**50%**	**2**		**2**	**100%**
** (blank)*	*2*				*2*	*2*					*2*	*100%*	*2*	*100%*	*1*	*50%*	*2*		*2*	*100%*
Math	**2**				**2**	**2**	**1**	**50%**	**1**	**50%**	**2**	**100%**	**2**	**100%**			**1**	**50%**	**1**	**50%**
Education	*1*				*1*	*1*	*1*	**100%**	*1*	**100%**	*1*	*100%*	*1*	*100%*			*1*		*1*	*100%*
** (blank)*	*1*				*1*	*1*					*1*	*100%*	*1*	*100%*			*0*			
Criminal Justice Administration & Human Services	**26**	**5**			**15**	**20**	**2**	**10%**	**1**	**5%**	**18**	**90%**	**18**	**90%**	**8**	**40%**	**12**	**60%**	**16**	**80%**
Criminal Justice , BS	**3**				**2**	**2**					**2**	**100%**	**2**	**100%**	**1**	**50%**	**2**	**100%**	**2**	**100%**
** (blank)*	*3*				*2*	*2*					*2*	*100%*	*2*	*100%*	*1*		*2*		*2*	*100%*
Criminal Justice , BA	**5**	**4**				**4**					**2**	**50%**	**2**	**50%**	**2**	**50%**	**3**	**75%**		
** (blank)*	*5*	*4*				*4*					*2*	*50%*	*2*	*50%*	*2*		*3*			
Forensic Science	**7**	**4**			**3**	**7**	**1**	**14%**	**1**	**14%**	**6**	**86%**	**6**	**86%**	**1**	**14%**	**1**	**14%**	**6**	**86%**
** (blank)*	*7*	*4*			*3*	*7*	*1*	**14%**	*1*	**14%**	*6*	*86%*	*6*	*86%*	*1*		*1*		*6*	*86%*
Human Services	**11**	**1**			**7**	**8**	**1**	**13%**			**8**	**100%**	**8**	**100%**	**4**	**50%**	**6**	**75%**	**7**	**88%**
Education	*1*				*1*	*1*	*1*	**100%**			*1*	*100%*	*1*	*100%*	*0*		*1*		*1*	*100%*
** (blank)*	*10*	*1*				*7*					*7*	*100%*	*7*	*100%*	*4*		*5*		*6*	*86%*
Education	**1**	**1**				**1**		**0%**	**1**	**100%**	**1**	**100%**	**1**	**100%**	**1**	**100%**		**0%**	**1**	**100%**
Interdisciplinary Studies	**1**	**1**				**1**			**1**	**100%**	**1**	**100%**	**1**	**100%**	**1**	**100%**		**0%**	**1**	**100%**
** (blank)*	*1*	*1*				*1*			*1*	**100%**	*1*	*100%*	*1*	*100%*	*1*				*1*	*100%*
General	**5**			**4**		**4**	**1**	**25%**		**0%**	**4**	**100%**	**4**	**100%**	**1**	**25%**		**0%**	**4**	**100%**
General Studies	**4**			**4**		**4**	**1**	**25%**			**4**	**100%**	**4**	**100%**	**1**	**25%**		**0%**	**4**	**100%**
** (blank)*	*4*			*4*		*4*	*1*	**25%**			*4*	*100%*	*4*	**100%**	*1*				*4*	*100%*

Columbia College Career Services Center
Day Graduates 2009
Survey Respondents Program of Study

** (Blank) no one responded on the survey* *#'s included in Education & Blank categories are not included in Department/Program total*	Overall Total	BA	BFA	BGS	BS	Total / Returned	Graduate School		Licensure Exam		Employed		Employed in Major Field		Utilized Career Center		Completed Internship		CC Prepared for Career Choice	
DEPARTMENT/PROGRAM							#	%	#	%	#	%	#	%	#	%	#	%	#	%
History and Social Sciences	**29**	**17**				**17**	**2**	**12%**	**2**	**12%**	**14**	**82%**	**14**	**82%**	**7**	**41%**	**2**	**12%**	**14**	**82%**
American Studies	**1**	**1**				**1**		**0%**	**1**	**100%**	**1**	**100%**	**1**	**100%**	**1**	**100%**			**1**	**100%**
Education	*1*	*1*				*1*			*1*	**100%**	*1*	*100%*	*1*	*100%*	*1*	*100%*			*1*	*100%*
History	**8**	**6**				**6**	**1**	**17%**			**5**	**83%**	**5**	**83%**	**2**	**33%**			**5**	**83%**
Education	*1*	*1*				*1*	*1*	**100%**			*0*	*0%*	*0*	*0%*	*1*	*100%*			*1*	*100%*
** (blank)*	*7*	*5*				*5*					*5*	*100%*	*5*	*100%*	*1*	*20%*			*4*	*80%*
Political Science	**4**	**3**				**3**	**1**	**33%**			**2**	**67%**	**2**	**67%**	**2**	**67%**	**2**	**67%**	**3**	**100%**
** (blank)*	*4*	*3*				*3*	*1*	**33%**			*2*	*67%*	*2*	*67%*	*2*	*67%*	*2*	*67%*	*3*	*100%*
Sociology	**3**	**3**				**3**														
** (blank)*	*3*	*3*				*3*														
Psychology	**13**	**7**				**7**			**1**	**14%**	**6**	**86%**	**6**	**86%**	**2**	**29%**			**5**	**71%**
Education	*1*	*1*				*1*			*1*	**100%**	*1*	*100%*	*1*	*100%*	*0*	*0%*			*0*	**0%**
** (blank)*	*12*	*6*				*6*			*0*	**0%**	*5*	*83%*	*5*	*83%*	*2*	*33%*			*5*	*83%*
Humanities	**19**	**13**				**13**	**2**	**15%**	**1**	**8%**	**10**	**77%**	**10**	**77%**	**5**	**38%**	**1**	**8%**	**8**	**62%**
English	**12**	**8**				**8**	**2**	**25%**			**8**	**100%**	**8**	**100%**	**2**	**25%**			**6**	**75%**
** (blank)*	*12*	*8*				*8*	*2*	**25%**			*8*	*100%*	*8*	*100%*	*2*	*25%*			*6*	*75%*
Philosophy & Religious Studies	**2**	**1**				**1**														
** (blank)*	*2*	*1*				*1*														
Speech Communication	**5**	**4**				**4**			**1**	**25%**	**2**	**50%**	**2**	**50%**	**3**	**75%**	**1**	**25%**	**2**	**50%**
** (blank)*	*5*	*4*				*4*			*1*	**25%**	*2*	*50%*	*2*	*50%*	*3*	*75%*	*1*	*25%*	*2*	*50%*
Science	**24**	**7**			**10**	**17**	**3**	**18%**	**1**	**6%**	**14**	**82%**	**14**	**82%**	**7**	**41%**	**3**	**18%**	**12**	**71%**
Biology	**20**	**3**			**10**	**13**	**3**	**23%**			**11**	**85%**	**11**	**85%**	**4**	**31%**	**1**	**8%**	**10**	**77%**
Education	*1*	*1*				*1*	*1*	**100%**			*0*	*0%*	*0*	*0%*	*0*	*0%*	*0*	*0%*	*0*	*0%*
** (blank)*	*19*	*2*			*10*	*12*	*2*	**17%**			*11*	*92%*	*11*	*92%*	*4*	*33%*	*1*	*8%*	*10*	*83%*
Chemistry	**3**	**3**				**3**			**1**	**33%**	**2**	**67%**	**2**	**67%**	**3**	**100%**	**1**	**33%**	**2**	**67%**
** (blank)*	*3*	*3*				*3*			*1*	**33%**	*2*	*67%*	*2*	**67%**	*3*	*100%*	*1*	*33%*	*2*	*67%*
Environmental Studies	**1**	**1**				**1**					**1**	**100%**	**1**	**100%**			**1**	**100%**		
** (blank)*	*1*	*1*				*1*					*1*	*100%*	*1*	*100%*			*1*	*100%*		
Grand Total	**170**	**53**	**0**	**4**	**65**	**122**	**18**	**15%**	**9**	**7%**	**105**	**198%**	**105**	**86%**	**60**	**49%**	**34**	**28%**	**97**	**80%**

Survey of 2009 Day Graduates
Columbia College
Employer Listing

Accounting Firm
ACT Program
Administration
Agency
Agency for Disabled
Air Force
ARC
Bank
Bank of America
Boone County National Bank
Boone Hospital
Boone Hospital Center
Boone Supported Living
Boone Tavern
Boyce & Bynum
Boyce and Bynum
Brown Station Early Learning
Cental Missouri Community Action
Columbia College *(2)*
Columbia College - Online
Columbia College - Volleyball Asst Coach
Columbia College & Hemingways Wine & Bistro
Columbia Photo
Concordia Publishing House
Corrado Computers
D&H Drugstore
Daniel Boone Regional Library
Department of Commerce
District Attorney Office: Juvenile Diversion
DnBNOR - Financial Service
Edgewood Children Center
Enterprise in St. Louis
Finance Company
Frameworks Gifts and Interiors
GRO - Grass Roots Organizing
Group Home
Hickman High School
Hospital Shared Services
Hy-Vee Food Stores, Inc.
Insurance
Insurance AM Fidelity
Integritt Home Care
Integrity Behavioral Health
JC Finley Company
JES Holdings
JFBB Ski Areas
Jiffy Lube
Julie Bass
Landmark Bank
MBS Textbook Exchange, Inc.
McDonald's
Midway USA
Missouri Dept of Employment Security
Missouri State Highway Patrol
MODOT
Nanny
Naval Officer
New orizons Community Support Services
Non-Profit Marine Parent
Noreborne Schools
North Callaway School district
North Kansas City Hospital
Perry's
Pharmacy
Poursoin - Japan
Sara Waggoner business owner
Scottrade
SEVA Unlimited
Shelter Insurance
Sioux Falls Police Department
Snelling Staffing
St. Louis Company
St. Louis Firm
St. Louis marketing
State
State Park
Stormont-Vail Healthcare
Substitute
The Rolla Daily News
Town Loan
University of Missouri - Columbia
US Army
US Army Reserves
US Bank
US Fish and Wildlife Resources
VA Hostpital
Wallis Co

(#) Number of graduates work with the same employer

2009 Day Graduates
Columbia College
Graduate School Listing

Columbia College
MAT
MBA
CPACPA
Drexler University
Masters in Library Science
Ft. Rucher AL
Army, Aviation
Manchester Metropolitan University/Manchester, UD
MSC International Business
Mizzou
Masters of Education- Student Affairs
Rocky Vissta Unviersity - College of Osteopathic Medicine
Doctor of Osteopathy
MCAT
Stephens College
Masters of Education
UMKC
Law
UMKC School of Pharmacy
Pharm D
University of Missouri
GRE
MAT
Library Science
University of Missouri - KC
GMAT
Masters in Accounting
Webster University
Masters
MAT